2019_09_21 Tageskurs Denkendorf Social Dance

1 EH3 7AF J32 · 3/4L

Roy Goldring: RSCDS XL 6 · Crib: E-cribs · Diagram: Keith Rose's Diagrams

- 1- 1c lead down the middle and up, on [8] 2c+3c step in for
- **9–** 1c+2c+3c Promenade, at end 1c cast off (to 2,1,3)
- 17– 1c cross Rsh | turn 1cnr RH ; cross up/dn Rsh | turn 2cnr RH (2,1x,3) |

_

25- 2c+1M & 1W+3c RHA ; 1c ½Fig 8 Rsh round 4cnr (2,1,3)

2 CHERRYBANK GARDENS S32 · 3/3L

John Drewry: Bankhead Book Part 1 · Crib: E-cribs · Diagram: Keith Rose's Diagrams

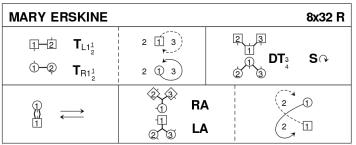
- 1- 1c+2c set | petronella in tandem ; repeat (2x,1x,3)
- 9- 2c+1c set | 2c cross RH while{2} 1c cross LH ; 1W+2c & 1M+3c RHA (Teapots) to sidelines (2,1,3)
- **17–** 1c+3c S&Link ; 3c+1c circle4 left, end 3c facing 1c for
- **25–** G-Chain (2c cross to start) (2, 3, 1)

CHERRYBANK GARDENS 3x32 S 12 $2_{\rm X} 1_{\rm X}$ 1 2 2_x 1_x 2 1 1 3 $\mathbf{X}_{\mathsf{R}} \mathbf{X}_{\mathsf{L}}$ S R S RA RA Set & Link 31 2 3 -1 3 (4)S CHAIN 3 2 3 - - 1 John Drewry, 1991, Bankhead 1 3C/3C longwise set

3 MARY ERSKINE R32 · 3/4L

Roy Goldring: A Second Book of Graded Scottish Country Dances · Crib: E-cribs · Diagram: Keith Rose's Diagrams

- 1- 1c (start inwards)+2c mirror turn on sides 1½; 1c cast behind 3c | dance up to 2pl BtoB facing own side for
- **9–** DTr, but on [15-16], 1c (on opposite side) set turning right about to face P
- **17–** 1c BHJ, slip down the middle & up to 2pl in the centre, facing up
- **25–** 1W+2M+3M LHA **while**{} 1M+2W+3W RHA ; 1c ½ Fig8 up round 2c (to 2,1,3)



Roy Goldring, 15 Social Dances, RSCDS Graded Book 2.15

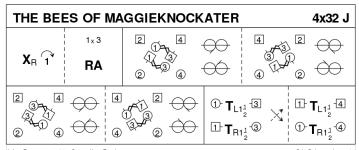
3C/4C longwise set

4 THE BEES OF MAGGIEKNOCKATER

J32 · 4/4L

John Drewry: The Canadian Book of Scottish Country Dances · Crib: E-cribs · Diagram: Keith Rose's Diagrams

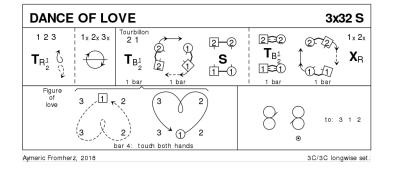
- 1c cross RH | cast off (2c up) ; 1c+3c 1– RHA, finish as pairs 1M+3W & 3M+1W facing out on W/M side in promhold
- Pairs+ 2c+4c Rsh 1/2 Reels3 on sides ; 9pairs meet & take P in promhold for Lsh ½Reels3 on sides
- 17– Meet and repeat (as pairs Rsh ¹/₂Reels3 ; with P Lsh ¹/₂Reels3)
- 25– 1c (passing inside) turn 3c 1¹/₂ Easy Hand; 1c cross and passing inside turn 4c EH 1¹/₂ (to 2,3,4,1)



5 DANCE OF LOVE S32 · 3/3L

Aymeric Fromherz · Crib: E-cribs · Diagram: Keith Rose's Diagrams

- All Turn Halfway and Cast ; chase clw 1---1/2 (3,2,1)
- 2c+1c Tourbillon (3,1,2) 9---
- 1c »Figure of Love« [1c loop LSh 17-round 1cnrs[pos] to centre, touch P BH, pull LSh back to face opp sides, loop LSh round 2cnrs[pos] to original places] (3,1,2)
- Reels3 across, 1c LSh to 1cnrs[pos] 25--(3,1,2)



6 HASTE TO THE WEDDING J32 · 2/4L

RSCDS XXV 6 · Crib: E-cribs · Diagram: Keith Rose's Diagrams

- 1c turn RH 1/2 | lead down ; turn RH 1/2 | 1– lead up to place
- 9– 2c repeat
- 1c+2c set | 1/2 RHA ; set | 1/2 LHA into 17-
- 25– 1c+2c Poussette

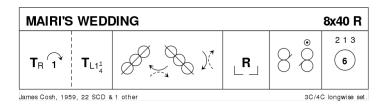
HASTE TO THE WEDDING 8x32 J						
		2	1 2	2 _x 1 _x	12	
$\mathbf{T}_{R^1_2} \longrightarrow$	T _{R₂} ←	R	S RA	s la	Р	
BSCDS Book 25.6					C longwise set	

John Drewry, 1975, Canadian Book 4C/4C longwise set

7 MAIRI'S WEDDING R40 · 3/4L

James B Cosh: Twenty Two SCD · Crib: E-cribs · Diagram: Keith Rose's Diagrams

- 1- 1c turn RH | cast (2c up) ; turn LH to face 1cnrs
- 9- 1c ½Reel4 with 1cnrs (pass P Lsh) ; Repeat with 2cnrs
- **17–** Repeat with 3cnrs (1cnr person) ; Repeat with 4cnrs (2cnr person)
- 25- 1W+2c & 1M+3c Reels3 across, Lsh to 1cnr
- **33–** 2c+1c+3c circle6 and back



Note: Cosh explicitly tells 1c to pass Lsh in [9-24]; however the Rsh pass is quite common, and nicknamed »Mairi's Divorce«.

JOHNNIE WALKER

ALL

S

Norman & Helen Robson, 1977, Whisky Collection

8

LADIES

T⊳

1 place R

ALL

S

 $\mathbf{T}_{\rm R}^{\rm T}$

R

ALL

ST∟

MEN

R

K4 X4

Α

GRAND

CHAIN

8 JOHNNIE WALKER M128 · 4S

Norman & Helen Robson: The Whisky Collection · Crib: E-cribs · Diagram: Keith Rose's Diagrams

Strathspey

- 1- Circle8 and back
- 9– Set to and turn corners RH ; set to and turn P LH
- **17–** 1c+3c advance & meet opposite person {1}, lead out between side couple, cross and dance to opposite place ; turn P 1½ RH (3,2,1,4)
- **25–** 2c+4c repeat (to 3,4,1,2)
- 33- All W Petronella Turn into next W place to the R | All set ; repeat to W in original places
- **41–** All M repeat Petronella Turns and setting back to original places
- 49- G-Chain (one step per hand)
- 57– Promenade (Allemande hold) cclw round the set, to places

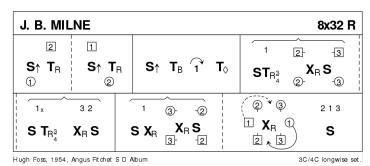
Jig

65-128 Repeat all, end with women in the centre facing P for bow/curtsey.

9 J. B. MILNE R32 · 3/4L

Hugh Foss: Angus Fitchet Scottish Dance Album · Crib: E-cribs · Diagram: Keith Rose's Diagrams

- 1- 1M+2W set advancing and turn RH; 1W+2M repeat
- 9- 1c set advancing | turn BH and open upwards ; cast off one (2c up), Petronella Turn to: 1M between 3c and 1W between 2c
- 17- 1c set, turn ¾ RH, set, turn ¾ RH, while{8} 2c+3c pass RH on the sides, set, cross RH, set



25– 1c set, pass RH, cast R into 2pl, **while** {6} 2c+3c pass RH on the sides, set ; cross RH | all set. (2,1,3)

In 17-32, the corners traditionally set one bar to the person you just passed, then one bar to the next person to pass. In a variant for [19-24] 1c turns BH in PdB.

64 S + 64 J

24

R

4C/4C square set

13

 $T_{R1_{2}^{1}}$

REPEAT IN JIG TIME

10 **ROARING JELLY** J32 · 3/4L

Hugh Foss: Glendarroch Scottish Dance Sheets · Crib: E-cribs · Diagram: Keith Rose's Diagrams

- 1– 1c cross RH | cast off (2c up) ; cross RH, 1c casts R round 3cnr to finish in line across between 2cnr and 3cnr
- 9– Circle6 and back
- 1c change places up/dn RH | Fig8 17– round 4cnr and 1cnr, start Rsh), finish on sideline facing 2cnr
- 1c Reels3{6} on opposite sides (Rsh to 2cnr) | cross RH 25–

11 MACDONALD OF THE ISLES S32 · 3/3L

Derek Haynes: Carnforth Collection of SC Dances 2 · Crib: E-cribs · Diagram: Keith Rose's Diagrams

- 1-2c diagonal Reel4 with 1cnrs, at end dance Lsh round P to face 2cnrs
- 2c diagonal Reel4 with 2cnrs (2cnr 9loop by the R) (to 1,2,3)
- 17– 1c+2c+3c »snowball« G-Chain (1c begin, 2 bars per hand) (to 3,2x,1)
 - 3c+2c ¹/₂ R&L ; 3c ¹/₂ Fig8 R (3M up, 3W down) (2,3,1)

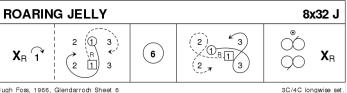
12 THE DEIL AMANG THE TAILORS


RSCDS XIV 7 · Crib: E-cribs · Diagram: Keith Rose's Diagrams

- 1c+2c set, 1/2 RHA ; set, 1/2 LHA 1-
- 1c lead down the middle and up, 2c 9step in for
- 17– 1c+2c Allemande

25–

2c+1c+3c circle6 and back. 25–





Davies Collection, RSCDS Book 14.7

R32 · 3/4L

3C/4C longwise set

3x32 S

2 3 1

2 <u>3</u> 1



MacDONALD OF THE ISLES

